

# **COURSE OVERVIEW EE0313 Electrical Isolation Procedure Certification**

(30 PDHs)

### **Course Title**

Electrical Isolation Procedure Certification

### Course Date/Venue

December 21-25, 2025/Slaysel 02 Meeting Room, Movenpick Hotel & Resort Al Bida'a Kuwait, City of Kuwait

# **Course Reference**

EE0313

## **Course Duration/Credits**

Five days/3.0 CEUs/30 PDHs



### **Course Description**



This practical and highly-interactive course includes real-life case studies and exercises where participants will be engaged in a series of interactive small groups and class workshops.



Every year, people working on maintenance activities and construction sites suffer electric shock and burn injuries some of which, tragically, are fatal. Many of these accidents are a direct consequence of electricians not implementing safe isolation procedures. Experience shows that electricians are particularly at risk of death or serious injury from electric shock or burns if they fail to follow safe working procedures.



This course explains what needs to be done to make sure workers on site are not exposed to danger when working on or near live electrical systems and equipment. Its purpose is to provide practical guidance on the management of electrical safety, with particular emphasis on safe isolation procedures to be followed during construction and refurbishment projects, and during maintenance activities.






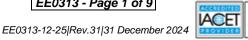




















This course is designed to provide participants with a detailed and an up-to-date overview electrical isolation procedure. It covers the basic concepts and definitions related to electrical safety; the electrical risk and mechanical risk related to disconnected electrical plant; the risk related to live electrical work not isolated; and the site health and safety management including health and safety interaction, personal protective equipment, disaster and fire management.

By the end of the course, participants will be able to carryout electrical isolation management that includes procedure for proving electrically dead and lockout methods; recognize the electrical effect on the human body; identify the isolation of specialised electrical installations; and energising after electrical isolation that includes safety checks, completion of installation, testing, inspection, earthing and removal of lock out mechanisms.

### **Course Objectives**

Upon the successful completion of this course, each participant will be able to:-

- Apply and gain a comprehensive knowledge in electrical isolation procedure
- Discuss the concepts related to electrical safety and recognize risk related to disconnected electrical plant including electrical and mechanical risk
- Identify risk related to live electrical work not isolated
- Recognize site health and safety management including health and safety interaction, personal protective equipment, disaster and fire management
- Determine electrical isolation management including procedure for proving electrically dead and physical means of isolation
- Explain the electrical effect on the human body
- Describe isolation of specialised electrical installations and discuss energise after electrical isolation including safety checks before energising and certifications

### **Exclusive Smart Training Kit - H-STK®**



Participants of this course will receive the exclusive "Haward Smart Training Kit" (H-STK®). The H-STK® consists of a comprehensive set of technical content which includes electronic version of the course materials conveniently saved in a Tablet PC.

#### **Who Should Attend**

This course provides an overview of all significant aspects and considerations of electrical isolation procedure for electrical engineers and other technical staff who are involved in maintenance and installation of electrical equipment and systems.














# **Course Certificate(s)**

Internationally recognized Wall Competency Certificates and Plastic Wallet Card Certificates will be issued to participants who have successfully completed the course and passed the exam at the end of the course. Certificates are valid for 5 years.

# **Sample of Certificates**

The following are samples of the certificates that will be awarded to course participants:-





















# **Certificate Accreditations**

Certificates are accredited by the following international accreditation organizations:-



### British Accreditation Council (BAC)

Haward Technology is accredited by the British Accreditation Council for Independent Further and Higher Education as an International Centre. BAC is the British accrediting body responsible for setting standards within independent further and higher education sector in the UK and overseas. As a BAC-accredited international centre, Haward Technology meets all of the international higher education criteria and standards set by BAC.

The International Accreditors for Continuing Education and Training (IACET - USA)

Haward Technology is an Authorized Training Provider by the International Accreditors for Continuing Education and Training (IACET), 2201 Cooperative Way, Suite 600, Herndon, VA 20171, USA. In obtaining this authority, Haward Technology has demonstrated that it complies with the ANSI/IACET 2018-1 Standard which is widely recognized as the standard of good practice internationally. As a result of our Authorized Provider membership status, Haward Technology is authorized to offer IACET CEUs for its programs that qualify under the ANSI/IACET 2018-1 Standard.

Haward Technology's courses meet the professional certification and continuing education requirements for participants seeking Continuing Education Units (CEUs) in accordance with the rules & regulations of the International Accreditors for Continuing Education & Training (IACET). IACET is an international authority that evaluates programs according to strict, research-based criteria and guidelines. The CEU is an internationally accepted uniform unit of measurement in qualified courses of continuing education.

Haward Technology Middle East will award 3.0 CEUs (Continuing Education Units) or 30 PDHs (Professional Development Hours) for participants who completed the total tuition hours of this program. One CEU is equivalent to ten Professional Development Hours (PDHs) or ten contact hours of the participation in and completion of Haward Technology programs. A permanent record of a participant's involvement and awarding of CEU will be maintained by Haward Technology. Haward Technology will provide a copy of the participant's CEU and PDH Transcript of Records upon request.

#### **Course Fee**

**US\$ 5,500** per Delegate + **VAT**. This rate includes H-STK® (Haward Smart Training Kit), buffet lunch, coffee/tea on arrival, morning & afternoon of each day

### **Accommodation**

Accommodation is not included in the course fees. However, any accommodation required can be arranged at the time of booking.













### Course Instructor(s)

This course will be conducted by the following instructor(s). However, we have the right to change the course instructor(s) prior to the course date and inform participants accordingly:



Dr. Alaa Abdel Kerim, PhD, MSc, BSc, is a Senior Electrical & Instrumentation Engineer with over 35 years of extensive experience in the Power & Water Utilities and Other Energy Sectors. He specializes in Electrical Safety, HV Cable Design, Cable Splicing & Termination, Cable Jointing Techniques, High Voltage Electrical Safety, Electrical Drawing & Schematics. Electrical Power, Electrical Wiring, Machines, Transformers, Motors, Power Stations, Substation Site Inspection, HV/MV Cable

Splicing, High Voltage Circuit Breaker Inspection & Repair, LV/MV/HV Circuit Breakers & Switchgear, Cable & Over Head Power Line, High Voltage Power System Safe Operation, High Voltage Safety, High Voltage Transformers, HV Switch Gear Maintenance, Power System Blackouts, High Voltage Electrical Safety, Protection Relays, Process Control & Instrumentation, Industrial UPS Systems, Safe Operation of High Voltage & Low Voltage Power Systems, Fundamentals of Electricity, Electrical Standards, Practical High Voltage Safety Operating Procedures, Modern Power System Protective Relaying, Electrical & Control System Testing, Design, Commissioning, Operation and Maintenance of Switchgears, Transformers, Substations, Medium & High Voltage Equipment and Circuit Breakers, Electrical Motors & Variable Speed Drives, Power System Equipment, Distribution Network System, Electric Distribution System Equipment, Practical Troubleshooting of Electrical Equipment & Control Circuits, Electrical & Control System Testing & Commissioning, LV/MV/HV Circuit Breakers Inspection & Electrical Power Substation Maintenance, Power Stations, Maintenance, Uninterruptible Power Systems (UPS), Battery Chargers and AC & DC Transmission, DCS, PLC, SCADA, Siemens SIMATIC S7 Maintenance & Configuration, Siemens Simatic S7 PLC, Siemens WINCC, Siemens SIMATIC & WinCC, Siemens, PLC Simatic S7-400/S7-300/S7-200, HMI, Automation System, Process Control & Instrumentation, Hydrocarbon, Level & Flow Measurements. Analytical Instrumentation, Find Control Elements, Control Loop Operation, Data Acquisition & Transmission, Electronics Technology, Power Systems Control, Power Systems Security, Power Transmissions, Power Generation, Electrical Substations and MV/LV Electrical System.

During his career life, Dr. Alaa has been practically and academically involved in different Power System and Instrumentation international companies and Universities as a Senior Professor & Consultant, Instrumentation Engineer and **Electrical Engineer**. His recent practical applications experience includes the design, supply, installation, operation of full DCS, SCADA, PLC, HMI Automation System for Sumid Line Petroleum, Siemens USA, AREVA USA to name a few. His experience also includes electrical coordination, protection level adjustments and electrical testing.

Dr. Alaa has a PhD degree in Electrical Engineering from the Technical University of Gdansk, Poland and has Master's and Bachelor's degrees in Electrical Machine & Power Engineering from Cairo University and Helwan University, respectively. Further, he is a Certified Instructor/Trainer and delivered numerous trainings and workshops worldwide.













# **Training Methodology**

All our Courses are including **Hands-on Practical Sessions** using equipment, State-of-the-Art Simulators, Drawings, Case Studies, Videos and Exercises. The courses include the following training methodologies as a percentage of the total tuition hours:-

30% Lectures

20% Practical Workshops & Work Presentations

30% Hands-on Practical Exercises & Case Studies

20% Simulators (Hardware & Software) & Videos

In an unlikely event, the course instructor may modify the above training methodology before or during the course for technical reasons.

### **Course Program**

The following program is planned for this course. However, the course instructor(s) may modify this program before or during the course for technical reasons with no prior notice to participants. Nevertheless, the course objectives will always be met:

Day 1: Sunday 21st of December 2025

Day I.	Sunday 21 Of December 2023
0730 - 0800	Registration & Coffee
0800 - 0815	Welcome & Introduction
0815 - 0830	PRE-TEST
0830 - 0930	Introduction
	The Need for Isolation Procedures • Risk Involved in Incorrect Isolation •
	Interaction of Isolation Procedures on Other Related Operations
0930 - 0945	Break
	Basic Concepts & Definitions Related to Electrical Safety
	Electrical Current • Electrical Protection Against Shock • Earthing •
0945 - 1100	Equipotential Bonding • Earth Leakage Devices • Isolating Supply •
	Insulating Monitors • Induction • Capacitors • Switchgear for Isolation •
	Neutral Conductors
	Risk Related to Disconnected Electrical Plant
	Electrical Risk (Static Electricity • Induction from Network Reticulation •
1100 - 1230	Capacitances Build Up and Discharge of Equipment and Reticulation •
	Impact on Operational Activities due to Plant Isolation • Shared Circuits that
	Cannot be Isolated)
1230 - 1245	Break
	Risk Related to Disconnected Electrical Plant (cont'd)
1245 - 1420	Mechanical Risk (Pressurised Systems • Instrumentation Reliability •
1243 - 1420	Pressure Relieving • Safety Valves • Mechanical Engineering Assistance •
	Permit to Work-declare Safe by Others)
	Recap
1420 – 1430	Using this Course Overview, the Instructor(s) will Brief Participants about the
	Topics that were Discussed Today and Advise Them of the Topics to be
	Discussed Tomorrow
1430	Lunch & End of Day One















Monday 22<sup>nd</sup> of December 2025 Day 2.

Day 2:	Monday 22 <sup>th</sup> of December 2025
0730 - 0930	Risk Related to Live Electrical Work Not Isolated
	Unable to Isolated Plant-live Work • Electrical Live Permit-to-Work •
	Health and Safety Procedures • Equipotential Electrical Work • Automatic
	Start Up Plant-generators and other Source Of Energy
0930 - 0945	Break
0945 – 1100	Risk Related to Live Electrical Work Not Isolated (cont'd)
	Equipotential Electrical Work • Automatic Start Up Plant-generators and
	Other Source of Energy
	Site Health and Safety Management
1100 1220	Health and Safety Interaction: Safe Systems of Work • Methods Stamen on
1100 – 1230	Procedures • Risk Assessment • Planning Procedures • Written
	Authorisation • Induction Training
1230 - 1245	Break
	Site Health & Safety Management (cont'd)
1245 1420	Personal Protective Equipment: Equipment for Protection Against Thermal
1245 – 1420	Burns • Protection Against Electrocution • Protection Against Arch Flash
	Burns
1420 – 1430	Recap
	Using this Course Overview, the Instructor(s) will Brief Participants about the
	Topics that were Discussed Today and Advise Them of the Topics to be
	Discussed Tomorrow
1430	Lunch & End of Day Two

Tuesday 23<sup>rd</sup> of December 2025 Day 3:

Tuesday 25 Of December 2025
Site Health & Safety Management (cont'd)
Disaster and Fire Management: Availability of Fire Fighting Equipment •
Interaction and Authority with Plant Disaster Management • First Aid •
Evacuation during Isolation of Plant • Interference of Isolated Circuits on Fire
Evacuation and Control
Break
Site Health & Safety Management (cont'd)
Disaster and Fire Management (cont'd): First Aid • Evacuation during
Isolation of Plant • Interference of Isolated Circuits on Fire Evacuation and
Control)
Electrical Isolation Management
Procedure for Proving Electrically Dead: Electrical Schematic and other
Diagrams-Reliability
Break
Electrical Isolation Management (cont'd)
Procedure for Proving Electrically Dead (cont'd): Testing Equipment •
Isolating Capability ● Training ● Competency of Staff
Recap
Using this Course Overview, the Instructor(s) will Brief Participants about the
Topics that were Discussed Today and Advise Them of the Topics to be
Discussed Tomorrow
Lunch & End of Day Three















Day 4: Wednesday 24<sup>th</sup> of December 2025

Day 4.	Wednesday 24 Of December 2025
0730 - 0930	Electrical Isolation Management (cont'd)
	Physical Means of Isolation: Main Switch-disconnector • Single and
	Multiphase Risks • Individual Circuits Isolation Protected by Circuit Breakers
	<ul> <li>Individual Circuits Isolation Protected by Fuses</li> <li>Lock Out Methods</li> </ul>
0930 - 0945	Break
0945 – 1100	Electrical Isolation Management (cont'd)
	Physical Means of Isolation (cont'd): Administrative Procedures • Signs and
	Notices • Pictograms • Correct Point of Isolation • Electrical TT System
	Phases Safety
	Electrical Effect on the Human Body
1100 - 1230	The Human Body Neurological System • Cardiac Interaction • Cardiac
	Arrest • Heartatrial Fibrillation - Cardiac Arrhythmia • Human Skin and
	Internal Resistance • Electric Thermal Burns • Electrical Arch Flash Burns
	• Electrical Shock Effect • Energy and Time Exposure to Electrical Current
1230 - 1245	Break
	Electrical Effect on the Human Body (cont'd)
1245 - 1420	Electric Thermal Burns • Electrical Arch Flash Burns • Electrical Shock
	Effect • Energy and Time Exposure to Electrical Current
1420 – 1430	Recap
	Using this Course Overview, the Instructor(s) will Brief Participants about the
	Topics that were Discussed Today and Advise Them of the Topics to be
	Discussed Tomorrow
1430	Lunch & End of Day Four

Day 5: Thursday 25<sup>th</sup> of December 2025

Day J.	Thursday 25 Or December 2025
0730 - 0930	Isolation of Specialised Electrical Installations  Petrochemical Environments ● Explosive Gas Build Up In Non-Electrical  Parts ● Ventilation ● Indirect Plant Effect on Work Environment ●  Isolation While the Work Is In Progress ● Effect on Intrinsically Safe Circuits
0930 - 0945	Break
0945 – 1100	Energise After Electrical Isolation Safety Checks Before Energising: Pre Checks • Completion of Installation • Testing • Visual Inspections • Earthing • Downstream Effect on other Plant, Equipment and Operations • Removal of Lock Out Mechanisms • Communication and Authorisation to Energise • Warning Signs • Security and Access Control • Authorise Staff and Contractors on Site • Other Trade Activities
1100 – 1230	Energise After Electrical Isolation (cont'd) Safety Checks Before Energising (cont'd): Removal of Lock Out Mechanisms  Communication and Authorisation to Energise  Warning Signs  Security and Access Control  Authorise Staff and Contractors on Site  Other Trade Activities
1230 - 1245	Break
1245 – 1300	Energise After Electrical Isolation (cont'd)  Certifications of Normal Circuits • Certification of Explosive Protective Circuits















1300 – 1315	Course Conclusion Using this Course Overview, the Instructor(s) will Brief Participants about the Course Topics that were Covered During the Course
1315 - 1415	COMPETENCY EXAM
1415 - 1430	Presentation of Course Certificates
1430	Lunch & End of Course

# **Practical Sessions**

This practical and highly-interactive course includes real-life case studies and exercises:-



# **Course Coordinator**

Mari Nakintu, Tel: +971 2 30 91 714, Email: mari1@haward.org









